
Name:_			Date :	Score :	
	ו	îITLE: The Arts ar	nd Crafts of Mind	lanao	
Tasl	k 1: Fill in the blan	ks with the correct an	swer written found in th	ne box below.	
	color scheme royalty	diamond sepatungan	9		pearl apestry
1.	They also used a	a zigzag design with a co	multi-colored tubular garr	en strips called	
2.	The Maguindanao are easily distinguished through their that signifyamounthem and strictly observed in all their buntings, curtains, and decorations.				
3.	The Yakan	is hand-loon le <mark>of</mark> pa	med fabrics known for its	use of bold colors, geor	metric desig
4.	The B'laan uses	and cut	t into small shapes that lo	ok like sequins called _	
5.	The pis syabit _ the pattern in her in seven to eight	r mind to create a	of Tausug has no specific	c pattern. They need to our squares and Xs with h	clearly imag nooks, and
Task	1.0	J < 555	zle by identifying the word	ds desc <mark>ribed</mark> given in as	hints.
2 . Sr	ACROSS mall boat made by th	ne Badjaos for livelihood	Lactivities.		
3 . Da grace	ance characterized b	by elaborate body postures, accentuated by metal	res and	10 4	
		arings that make a soun	nd as the	5	

- wearer walks to signal the approach of a woman.
- 6. Large wooden boat used by the pre-colonial Filipinos to traverse the seas for trade or migration.
- 8. wooden comb with colored glass beads hanging from it.

DOWN

- 1. Wing-like ornament of torogan flairing out from the beams
- 4. House of the upper-class Maranao
- 7. Multi-colored garment that is first companion of every
- 9. Bird with a colorful wings and feathered tail holding a fish on its beak
- 10. Distinguished mark of Maranao arts and Musliminfluenced artworks



Specific Week: 1 & 2 **Target Competency:**

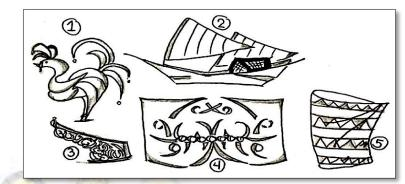
- Analyzes the elements and principles of art in the production of one's arts and crafts. (A7EL-IIIb-1)
- Identifies characteristics of arts and crafts in specific areas in Mindanao. (A7EL-IIIa-2)

ART-IVITY 1: WHAT'S MY NAME?

INSTRUCTIONS: Identify each picture that you see inside the box. Write the number of your answer on the

space provided before each art/ craft.

 _ Malong
 _ Balanghay
 _ Sarimanok
 _ Panolong
Okir



ART-IVITY 2: WORD SEARCH PUZZLE

Instruction: Encircle the arts and crafts on the given puzzle and use what you've found as clues in answering the questions below.

S	Α	R	I	M	Α	N	0	K
Z	Х	Y	W	Α	N	Α	K	M
J	Q	D	С	_	N	М	0	E
Р	ı	Т	С	Α	R	В	В	4
K	V	ı	D	T	A	V	L	0
Α	R	N	F	G	0	В	Z	D
T	I	Х	Т	U	R	E	Po	Y
М	0	K	ı	R	M	Р	0	1

- 1. It is the second largest island in the Philippines.
- 2. It is a traditional boat.
- 3. It is a term for geometric and flowing design.
- 4. It is a traditional tube skirt.
- 5. It is a legendary bird of Maranao People.

ART-IVITY 3: T'NALAK

INSTRUCTIONS: Imagine being an artist for a day. On the space provided below, draw the design that you see on the *t'nalak* roll presented above. Use a black and red ball pen to color your work.






Specific Weeks: 3-4

Target Competencies: Reflects on and derive the mood, idea, or message emanating from selected artifacts and art objects / appreciates the artifacts and art objects in terms of its utilization and their distinct use of art elements and principles | A7PL-IIIh-1 / incorporates the design, form, and spirit of artifacts and objects from Mindanao to one's creation | A7PL-IIIh-3

DIRECTIONS: Identify the following. Write your answer in your activity notebook in MAPEH.



DIRECTIONS: Analyze the following statements. Write your correct answer in your activity notebook in MAPEH.

- 1. The weavers, who are called DREAM WEAVERS of Tinalak.
- 2. It is depicted as a fowl with colorful wings and feathered tail, holding a fish on its beak or talons.
- 3. A house ornament fashioned by the Maranao people.
- 4. The sultan, along with his wives, children & servants lived on it.
- 5. Made from dug-out canoes and installed with double outriggers.
- 6. A design or pattern often rendered or curved in hardwood, brass, silver, and wall painting in curvilinear lines and Arabic geometric figures.
- 7. Worn only for wedding ceremonies; circles, spots and diamond patterns are printed on the skin using bamboo implements and a thick mixture of white flour and water.
- 8. A handwoven made of abaca fibers which traditionally has three primary colors, red, black and the original color of the alpaca leaves.
- 9. The three primary colors used in making a T'nalak.
- 10. A cultural dress by the Yakan people.

Specific Week: 5 and 6 Target Competency:

- Traces the external (foreign) and internal (indigenous) influences that are reflected in the design of an artwork
 and in the making of a craft or artifact.
- Derives elements from traditions/history of a community for one's artwork.

TITLE: Arts and Crafts of Indigenous People in Mindanao

Activity #1: Matching Type. Match column A with column B. Write the letter only.						
А		В				
1. Accessories that pattered and designed in line with people's beliefs and practices.	Α					
2. These baskets are made by Yakan people.	В.	fill the later of				
3. Clothing and blankets are made in abaca fiber by Subanen.	C.	10,0				
4. Yakan's remarkable technicolor geometric weaves.	D.					
5. It's the Tausug mananasal product.	E.					

Activity #2 : Choose your answer inside the box and write the letter only on the space provided.							
	A. Zamboangeno B. Badjaos	C. Yakans D. Samal	E. Subanen				
1	1. They are known to be the original inhabitant of Basilan.						
	2. The river dwellers of Mindanao.						
3. The product of Spanish colonization in Southern Philippines.							
4. They are known as sea gypseas.							
5. Known as Sama Banguingui or "Sama Bangingi",							

Specific Week: 7 and 8

Target Competency: Shows the relationship of the development of crafts in specific areas of the country, according to functionality, traditional specialized expertise, and availability of resources (e.g., pottery, weaving, jewelry, and basketry). Shows the relationship of Mindanao's arts and crafts to Philippine culture, traditions, and history, particularly with Islamic influences and indigenous (Lumad) practices.

ANSWER KEY WEEK 1&2

TASK 1:

- 1. Malong Langket
- 2. Color Scheme Royalty
- 3. Sepatungan Diamond
- 4. Pearl Takmun
- 5. Tapestry Symmetrical

TASK 2:

- 1. Panolong
- 2. Vinta
- 3. Pangalay
- 4. Torongan
- 5. Hilot
- 6. Balanghay
- 7. Malong
- 8. Suwatlmimotis
- 9. Sarimanok
- 10. Okir

ANSWER KEY WEEK 3&4 Activity 1

Activity 1

____5___ Malong

____<mark>2</mark>____Balanghay

__1___ Sarimanok

_3___ Panolong

4 Okir

Activity 2

S	Α	R	I	М	A /	N	9)	K
Z	Х	Y	W	A	N	A	K	М
J	M	Α	L	0	N	G	0	E
Р	I	Т	c	A	R	В	В	L
K	٧	1	D	N	Α	V	L	0
Α	R	N	F	G	0	В	Z	D
V	T	N	Т	Α	R	E	Р	Y
M	Ø	K	I	R	М	Р	0	I

ANSWER KEY WEEK 5&6

Activity 1

- 1. Vinta
- 2. Malong
- 3. Panolong
- 4. Okir
- 5. Sarimanok
- 6. Torogan
- 7. T'nalak
- 8. Yakan's Fabric and Weaving
- 9. Yakan's Face Makeup

Activity 2

- 1. Yakan people
- 2. Sarimanok
- 3. Panolong
- 4. Torogan
- 5. Vinta
- 6. Okir
- 7. Yakan's Face Makeup
- 8. T'nalak
- Red, Black and the original color of an alpaca leaves
- 10. Yakan's Fabric

Instruction: Encircle the arts and crafts on the given puzzle and use what you've found as clues in answering the questions below.

- 1. It is the second largest island in the Philippines. MINDANAO
- 2. It is a traditional boat. VINTA
- 3. It is a term for geometric and flowing design. OKIR
- 4. It is a traditional tube skirt. MALONG

5. It is a legendary bird of Maranao People. SARIMANOK

Specific Weeks: 3-4

Target Competencies: Reflects on and derive the mood, idea, or message emanating from selected artifacts and art objects / appreciates the artifacts and art objects in terms of its utilization and their distinct use of art elements and principles | A7PL-IIIh-1 / incorporates the design, form, and spirit of artifacts and objects from Mindanao to one's creation | A7PL-IIIh-3

ANCWED KEN WEEK 188		

$\overline{}$	IND VALID IZE I	VVLLIX / CO
Activity	<i>t</i> #1	Activity #2
1.	D	1. C
2.	Α	2. E
3.	С	3. A
4.	E	4. B
5.	В	5. D

